

# Asse

# **POLYWOOD**

**Assembly Instructions** 



20-Year Warranty

To view our full warranty, please visit

### Cleaning Tips

Even POLYWOOD gets dirty — here are some ways to help keep it clean:

#### For a quick clean:

Simply wipe down with soap and water.

#### For a deeper clean:

You'll need:

- » 1/3 bleach and 2/3 water solution
- » clean cloth
- » soft bristle brush

Wipe on solution with your cloth and let it sit on the lumber for a few minutes (this will not affect the color). Then, loosen any dirt and debris that may catch in surface grooves with a soft bristle brush; hose down to rinse.

#### Having Trouble?

If you have questions or concerns regarding assembly instructions or missing parts, please contact us at (833) 665-6300 or email support@polywoodoutdoor.com





#### Share your space

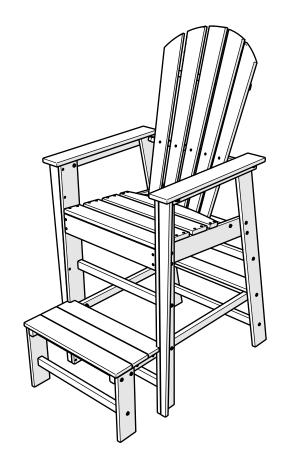
We love to see where our furniture ends up — snap a pic and share it on Instagram or Facebook!

#polywood



#### Watch & Learn

For assembly videos and more, visit youtube.com/polywood



SBL30
South Beach Lifeguard
Chair

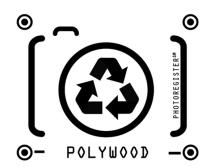
# polywoodoutdoor.com/warranty Easily register your product using one of the methods below: Text POLYWOOD to 71403 Receive a link to register online - or -

Register on our website register.polywoodoutdoor.com

- or -

#### Send a Picture

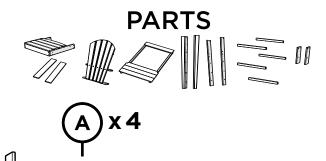
Take a photo of the icon below and text it to 71403 (US only)

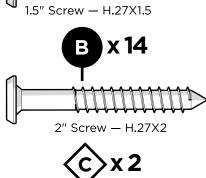


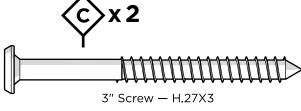
## **TOOLS**

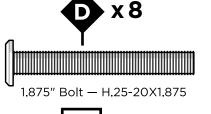


.....

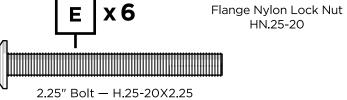












Something missing? Call (833) 665-6300

